Robotics with Lego EV3 + MS Makecode



Microsoft Makecode.com

Many development systems supported (embedded/robotics/game)







micro:bit

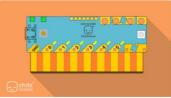
Adafruit

Minecraft









Lego EV3

Cue

Arcade

Chibi chip

Blockly-based visual programming

More systems in https://makecode.com/labs

MS Makecode: EV3 robotics https://makecode.mindstorms.com

INSTALLATION

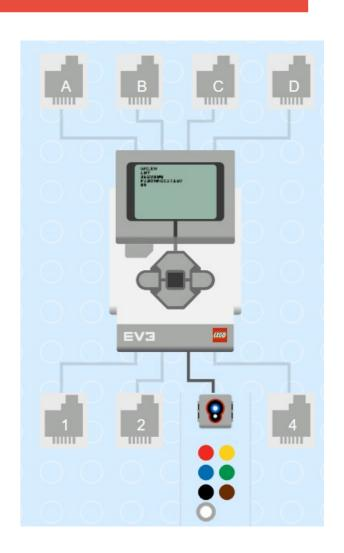
- just upgrade the EV3 firmware to 1.10E
- the IDE runs in the browser

EXECUTION

- EV3 is seen as a disk when connected by USB
- Just download the generated code to the EV3
 - (in Linux there is a mount error)

DEBUG

- browser-based simulator (AUTO-CONFIGURED)



Makecode standard blocks

Types!!! integers, strings, floats, lists

Lists of any? YES

function factorial

Functions? YES

Function args? NO (YES in TypeScript mode)

Return? NO (YES in TypeScript mode)

Variables? GLOBAL (LOCAL in TypeScript mode)

Messages? YES

Message params.? YES

Static TypeScript? YES (NEW!!!!)

Makecode EV3-specific blocks

Brick buttons:

- on button XXX pressed event
- pause until ...
- is button ...?

Brick LCD screen:

- clear, show image, show text Ultrasonic sensor: show number, show port

Touch sensor:

- on touch XXX event
- pause until ...
- is touch ... ?

Color sensor:

- on color XXX detected event
- on color sensor X dark/light
- pause until ...
- color

- on US X object detected
- pause until ...
- distance

Gyroscope sensor:

- rate, angle, reset

EV3 Sensor Calibration blocks

<u>Calibrate</u> color sensor XXX for reflected/ambient light

Set color sensor XXX dark/bright to THRESHOLD

Set ultrasonic sensor XXX object detected/near to THRESHOLD

Set infrared sensor XXX object detected/near to THRESHOLD

EV3 Motors

Run motor X/XY at V speed for N rotations/degrees/seconds/msec

<u>Drive</u> motors XY at V1,V2 speeds for N rot/deg/sec/msec

Steer motors XY at Y ratio V speed for N rot/deg/sec/msec

Pause until motor X/XY ready

Motor X speed/angle

Set motor X <u>brake/pause/inverted/regulated</u> ON/OFF

Control flow (blocks)

One main thread	NO MULTI	Parallel threads?	EXPLICIT
One forever loop	NO MULTI	("run in parallel") Wait for all threads?	YES
Sensor events	ONE EACH	New events? Parametric events?	YES YES
Counted loops?	YES	Wait for event?	YES
Foreach?	YES		
Do-while?	NO	- . 0	\/ F 0
While-do?	YES	Timers?	YES

Color recognizer example

```
on color sensor 3 ▼
                      detected
                                         on color sensor 3 ▼
                                                                detected
              " BLUE"
  show string
                                                        " GREEN "
                                           show string
                                                                  at line
  play sound effect | colors blue ▼
                                           play sound effect | colors green ▼
                      detected
on color sensor 3 -
                                         on color sensor 3 ▼ detected
              " RED"
 show string
                                                       " YELLOW"
                                                                   at line 1
  play sound effect | colors red ▼
                                           play sound effect | colors yellow ▼
```

sensors.color3.onColorDetected(ColorSensorColor.Blue,
function (){
 brick.showString("RED", 1)
 music.playSoundEffect(sounds.colorsBlue)
})

RED

Methods in Computer Science education: Analysis

Line follower example

```
forever

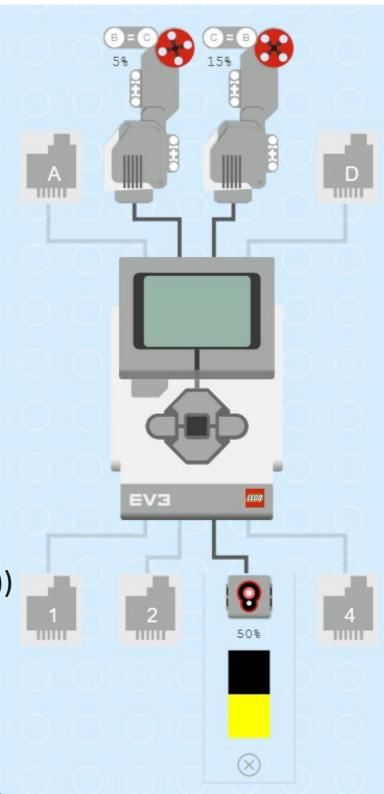
if 40 ⟨ ▼ color sensor 3 ▼ reflected ▼ light then

tank motors B+C ▼ 5 % 15 % ⊕

else

tank motors B+C ▼ 15 % 5 % ⊕
```

```
forever(function () {
  if (40 <
  sensors.color3.light(LightIntensityMode.Reflected))
      { motors.largeBC.tank(5, 15) }
  else { motors.largeBC.tank(15, 5) }})</pre>
Methods in Computer Science education: Analysis
```



Parallel thread example

In parallel:

- wait then beep
- beep, wait then beep

```
control.runInParallel(function () {
    music.playTone(262, music.beat(BeatFraction.Half))
    control.waitMicros(4000000)
    music.playTone(262, music.beat(BeatFraction.Half))
```

```
control.waitMicros(1000000)
music.playTone(494, music.beat(BeatFraction.Half))
```

TypeScript mode

Editor with colour highlight, autocompletion and documentation

Static TypeScript (Typed JavaScript)

Object-oriented! (to be investigated)

A sequence of statements and declarations

FOLLOWED by an infinite loop

Static Python in a near future?

Recursion example

```
10!
3628800
FIBONACCI(10)
89
```



on start

```
function factorial(N: number): number {
   if (N < 2) return 1
              return N * factorial(N - 1)
   else
function fibonacci(N: number): number {
   if (N < 2) return 1
              return fibonacci(N - 2) + fibonacci(N - 1)
  else
            " 10!"
                    at line 2
             factorial(10)
                            at line
show number
            "FIBONACCI(10)"
             fibonacci(10)
                            at line
show number
```

Demo

https://makecode.mindstorms.com DEMO